# FROM SCHOOL TO THE SKY


The 2022 USPA National Collegiate Skydiving Championships

A USPA Staff Report

With final exams finished and holiday celebrations at home wrapped up, college skydivers from across the United States headed to Skydive Arizona in Eloy for the 2022 USPA National Collegiate Skydiving Championships, which kicked off December 28. Nine colleges participated this year, continuing the trend of plenty of civilian schools joining the military academies, who have historically made up the vast majority of competition participants. This year, those three military academies—the United States Air Force Academy, Military Academy at West Point and Naval Academy, were joined by the Georgia Institute of Technology; Iowa State University; Northeastern University; University of Connecticut; University of California, Berkeley; and Western Michigan University.

It was the 65th iteration of the competition, which has taken place annually since 1957 (with the exception of 2020, due to COVID-19), and Skydive Arizona rolled out the red carpet for the collegiate skydivers. They arrived at Eloy to find four Twin Otters, veteran judges, a highly experienced meet director, a supreme manifest team and plenty of passion for competition.

Unfortunately, the weather was not as cooperative as hoped for much of the competition, but rather than mope, many skydivers took the opportunity to meet other competitors and make long-distance skydiving friends. "Although the weather posed some difficulty, it helped all the competitors come together and get to know each other during that downtime," said Braeden Swanson, Air Force cadet and winner of the 4-way formation skydiving event with her team, AF Night Fury. "We often get caught up in the competitive nature of these events, but at the end of the day we're all there to have a good time, achieve some goals and learn from our mistakes."





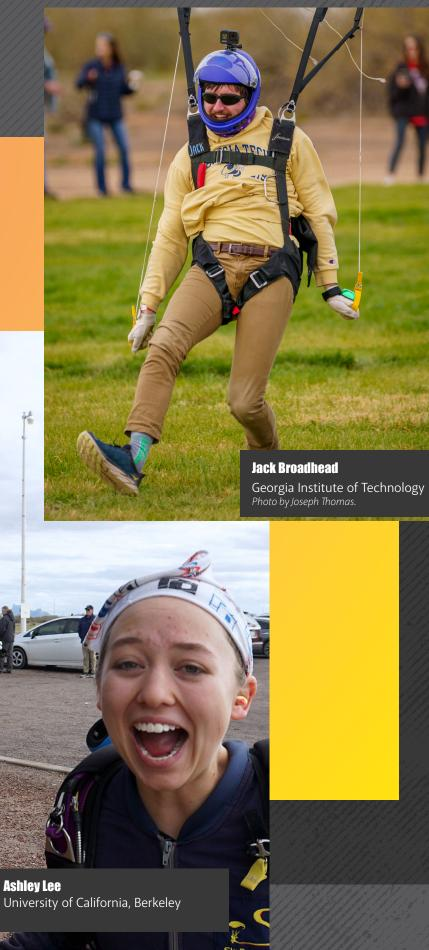
"In previous years, some teams had their own team rooms and this year we were all together in one hangar," said Sydnie Rissel, public affairs officer for the West Point Parachute Team. "That was great, because during weather calls we got to hang out. All the coaches and coordinators know each other. Everyone is helping work exits and how to build each skydive."

Though many of the events came down to the 11th hour (with plenty of jumps incomplete going into the morning of the final day), the 2-way events—both FS and MFS—and sport accuracy were able to complete all rounds. Most rounds of 4-way FS completed, and just when it looked as though 6-way speed would be scratched from this year, the weather broke long enough for all four aircraft to get the 10 teams up for one full round. For Air Force Mom Jeans, one round was all they needed to set a National and Arizona Collegiate Record, completing their formation in a mere 7.92 seconds.

In addition, West Point's James Fenn set a new Arizona Collegiate record with a total distance of 0.98 meters in sport accuracy across his four jumps. As a team, Air Force Tiny Dancers dominated the sport accuracy rounds, posting a National and Arizona Collegiate record of 24.73 total meters of distance. Updog, who traveled from the U.S. Naval Academy, recorded a National and Arizona Collegiate Record for Highest Average Points in 2-way FS, with 13.67. Air Force Dice set a Arizona Collegiate Record for Longest Sequence in 2-way VFS, with 13. And finally, Air Force Lamingo set the Arizona Collegiate Record for Highest Average Points in 2-way VFS with 7.50.

The focus of the collegiate competition, as always, was making new friends in the skydiving community, receiving coaching from world-class jumpers and testing one's mettle in a high-stakes competition environment. Next year's National Collegiate Skydiving Championships will take place from December 28-January 2 at Skydive Elsinore in Lake Elsinore, California. If you or someone you know is interested in competing, information can be found on USPA's website or by contacting competition@uspa.org.

#### FROM SCHOOL TO THE SKY



Will Roosien III

Western Michigan University *Photo by Jack Broadhead.* 

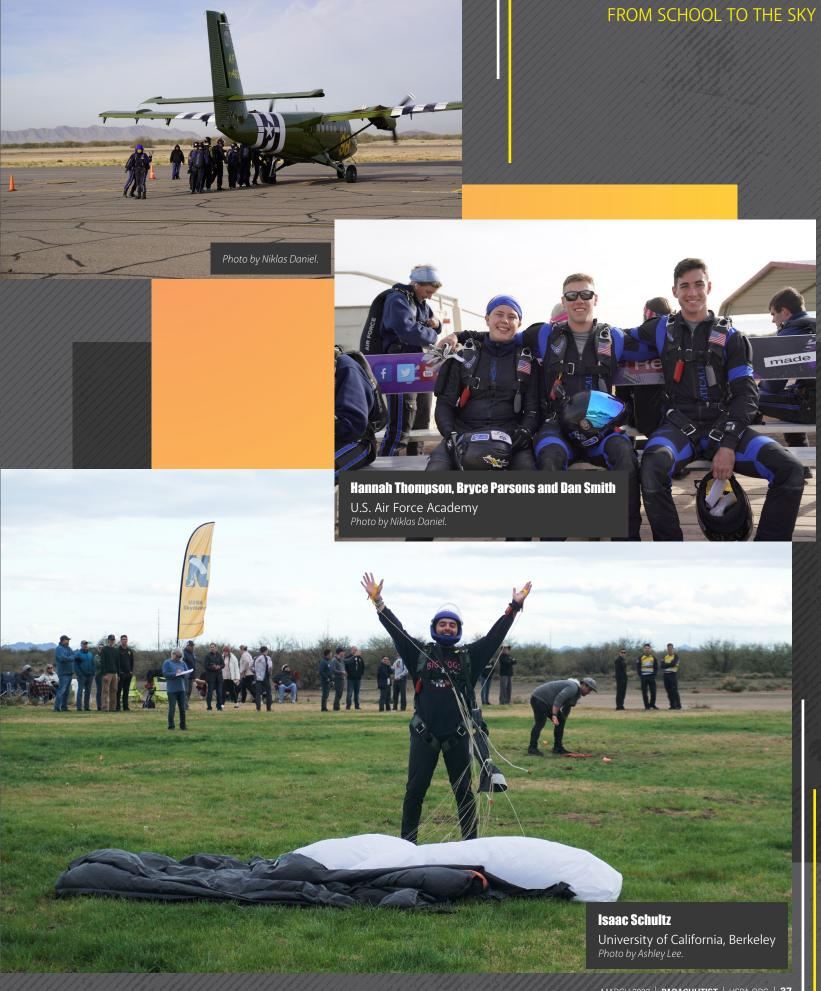
#### FROM SCHOOL TO THE SKY































**Awards photos:** Joseph Thomas **Scoring System:** OmniSkore!HD

André Istel Memorial Scholarship: University of California, Berkeley Skydiving Team

## **FORMATION SKYDIVING**

#### 2-Way Open

| RANK | TEAM NAME                                  | TOTAL | AVG.  |
|------|--|-------|-------|
| 1    | <b>UPDOG</b> James Anhalt, Brett Dumais    | 41    | 13.67 |
| 2    | INCOGNITO MODE<br>Chris Kehr, Caleb Sheyda | 33    | 11    |
| 3    | AH HAH HAH<br>Zane Levine, Isaac Schultz   | 14    | 4.67  |
| 4    | Come & Go                                  | 9     | 3     |

#### 2-Way Advanced

| RANK | TEAM NAME  | TOTAL | AVG.  |
|------|--|-------|-------|
| 1    | WEST POINT SKOL<br>Sarah Cao, Sudie Hall                   | 65    | 21.67 |
| 2    | <b>WEST POINT TURN 'N BURN</b> Isaiah McNeilly, Luke Sapio | 51    | 17    |
| 3    | WEST POINT VENGEANCE Pierce Ederle, Garret Longstaff       | 47    | 15.67 |
| 4    | West Point Everybody Stop Yelling                          | 45    | 15    |
| G    | West Point Heart Rate                                      | 42    | 14    |
| 5    | Air Force Tadpoles   | 40    | 13.33 |
| 6    | Air Force Gemini   | 25    | 8.33  |
| 7    | Navy Saplings  | 23    | 7.67  |
| 8    | Navy Tulips  | 22    | 7.33  |
| 9    | ISU Couchfreaks  | 20    | 6.67  |
| G    | Love Handles   | 7     | 2.33  |
| 10   | SB - BS  | 5     | 1.67  |
| G    | Golden Guppies   | 2     | 0.67  |
|      |  |       |       |

### 4-Way Open

| [    | ///////////////////////////////////////   |       |      |
|------|---|-------|------|
| RANK | TEAM NAME   | TOTAL | AVG. |
| 1    | AIR FORCE NIGHT FURY Charlotte Fitzgerald, Keane Singleton, Braeden Swanson, Tyler Thatcher | 117   | 23.4 |
| 2    | <b>AIR FORCE ARTEMIS</b> Benjamin Lee, Margaret Marlow, Hannah Thompson, Ethan Wipf         | 99    | 19.8 |
| 3    | AIR FORCE TALL BOYS Luke Anderson, Brock Holmgreen, Halle Pelletier, Gabrielle Wilson       | 98    | 19.6 |
| 4    | West Point Rizzly Bears   | 62    | 12.4 |
| 5    | West Point Spoon Fed  | 54    | 10.8 |
| 6    | Air Force Green Mask  | 46    | 9.2  |
| 7    | Navy Boomers  | 42    | 8.4  |

### **2-Way Vertical**

| RANK | TEAM NAME                                     | TOTAL | AVG. |
|------|---|-------|------|
| 1    | AIR FORCE LAMINGO Aiden Diedrich, Luke Wojcik | 30    | 7.5  |
| 2    | AIR FORCE DICE<br>Bryce Parsons, Dan Smith    | 25    | 6.25 |

#### **4-Way Advanced**

| RANK | TEAM NAME  | TOTAL | AVG. |
|------|--|-------|------|
| 1    | WEST POINT TEAM BRICK<br>Jason Darnell, Stephen Keyes, Cody<br>Morris, Kyle Sarrazolla | 40    | 10   |
| 2    | <b>WEST POINT SLOPPY JOES</b> Eugene Lee, Pierce Moul, Sydnie Rissel, Thomas Woodbery  | 35    | 8.75 |
| 3    | Navy Tugboats<br>Nathaniel Basford, Nickolas Froude,<br>Jackee Gwynn, Eric Lim         | 27    | 6.75 |
| 4    | CT True Blue   | 21    | 5.25 |
| 5    | Fo Fo Fo   | 13    | 3.25 |

#### **6-Way Speed**

| RANK | TEAM NAME   | TOTAL | AVG.  |
|------|---|-------|-------|
| 1    | AIR FORCE MOM JEANS Aiden Diedrich, Charlotte Fitzgerald, Keane Singleton, Braeden Swanson, Tyler Thatcher, Luke Wojcik | 7.92  | 7.92  |
| 2    | AIR FORCE ZEBULON Luke Anderson, Brock Holmgreen, Bryce Parsons, Halle Pelletier, Dan Smith, Gabrielle Wilson           | 12.55 | 12.55 |
| 3    | AIR FORCE ZARTEMIS Josiah Cole, Beck Grasser, Benjamin Lee, Margaret Marlow, Hannah Thompson, Ethan Wipf                | 14.18 | 14.18 |
| 4    | West Point Apollo VII   | 14.4  | 14.4  |
| 5    | West Point Tumbleweeds  | 16.29 | 16.29 |
| 6    | Navy Phantoms   | 19.51 | 19.51 |
| 7    | West Point - Wild West  | 20.78 | 20.78 |
| 8    | JF-35   | 25    | 25    |
| 9    | Navy Bee Keeping  | 25    | 25    |
| 10   | Spice Girls 2.0   | 25    | 25    |

## **SPORT ACCURACY**

#### **Masters**

#### **RANK TOTAL NAME** 0.98 James Fenn 2 Aiden Diedrich 3.8 Braeden Swanson 4.71 4 Jackson Willis 6.37 8.45 5 Josiah Cole Xiaoyang Ma 8.84 6 Tyler Thatcher 9.68 8 Luke Wojcik 11.46 Renee Lechner 12.62 10 Brian Flaherty 14.69 **Edwin West** 17.72 11 12 Vince Tenebro 18.9 13 Ryan Grafman 28.3 14 Kai Burgman 28.71 33.83 15 Will Shanahan 16 Jordan Heida 35.58 17 35.63 **Keane Singleton** 18 Charlotte Fitzgerald 40.08 19 Mathilda Sullivan 51.54 20 53.55 Margaret Marlow 21 Jordan Hardy 57.66 22 Hannah Thompson 64.93 23 Isaac Melvin 73.09 24 Beck Grasser 83.63

#### Intermediate

| RANK | NAME              | TOTAL |
|------|-------------------|-------|
| 1    | Jason Darnell     | 1.45  |
| 2    | Stephen Keyes     | 4.56  |
| 3    | Luke Palalay      | 5.25  |
| 4    | Brock Holmgreen   | 10.07 |
| 5    | Thomas Woodbery   | 11.6  |
| 6    | Eric Lim          | 14.35 |
| 7    | Kyle Sarrazolla   | 16.47 |
| 8    | Pierce Moul       | 23.88 |
| 9    | Eugene Lee        | 24.13 |
| 10   | Jackee Gwynn      | 27.44 |
| 11   | Jack Treinish     | 28.33 |
| 12   | Jack Broadhead    | 28.61 |
| 13   | Halle Pelletier   | 28.77 |
| 14   | Jason Weiss       | 30.6  |
| 15   | Ethan Wipf        | 34.49 |
| 16   | Aron Sobers       | 36.05 |
| 17   | Nickolas Froude   | 37.57 |
| 18   | Luke Anderson     | 40.46 |
| 19   | Nathaniel Basford | 44.02 |
| 20   | Bryce Parsons     | 45.17 |
| 21   | Cody Morris       | 49.14 |
| 22   | Sydnie Rissel     | 49.35 |
| 23   | Ambria Pipho      | 54.71 |
| 24   | Megan Welch       | 57.03 |
| 25   | Matthew Newton    | 65.82 |
| 26   | Benjamin Lee      | 73.76 |
| 27   | Eva Chamard       | 87.26 |
| 28   | Gabrielle Wilson  | 87.41 |
| 29   | Dan Smith         | 99.7  |

#### **Novice**

35

36 37

38

39

Logan Anderson

Saitrisha Gulappa

Simone Olden

Zach Hirst

Ashley Lee

126.53

144.37

165

165

180

|      | ///////####<br>    |        |
|------|--------------------|--------|
| RANK | NAME               | TOTAL  |
| 1    | Gavin Kim          | 13.82  |
| 2    | Landon Coker       | 18.04  |
| 3    | Sudie Hall         | 19.94  |
| 4    | Luke Sapio         | 34.43  |
| 5    | Isaac Schultz      | 38.29  |
| 6    | Isaiah McNeilly    | 38.38  |
| 7    | Garret Longstaff   | 41.6   |
| 8    | Pierce Ederle      | 41.69  |
| 9    | Steven Learman     | 44.05  |
| 10   | Chris Kehr         | 47.74  |
| 11   | Joe Palenapa       | 48.2   |
| 12   | Abby Halasi-Kun    | 48.68  |
| 13   | Chase Powers       | 50.31  |
| 14   | Thomas Snead       | 54.64  |
| 15   | Garrett Lauterbach | 65.12  |
| 16   | Caleb Sheyda       | 71.1   |
| 17   | David Gonzales     | 73.99  |
| 18   | Katherine Tharp    | 78.47  |
| 19   | Fusheng Yang       | 86.91  |
| 20   | Sarah Cao          | 87.41  |
| 21   | Brooke Rosenfeld   | 87.69  |
| 22   | Zane Levine        | 90     |
| 23   | Preston Havenor    | 90.13  |
| 24   | Manolis Tsavaris   | 92.79  |
| 25   | Harrison Frost     | 95.45  |
| 26   | William Roosien    | 96.84  |
| 27   | James Anhatt       | 98.11  |
| 28   | Mark Root          | 109.7  |
| 29   | Bryley Fillman     | 111.02 |
| 30   | Brett Dumais       | 115.42 |
| 31   | Alexis Komisza     | 115.65 |
| 32   | Jordyn Urrea       | 115.8  |
| 33   | Micah Duerk        | 115.94 |
| 34   | Isaac Arp          | 124.3  |



#### Team

| RANK | TEAM NAME   | TOTAL  | RANK | TEAM NAME                      | TOTAL  |
|------|---|--------|------|--------------------------------|--------|
|      | AIR FORCE TINY DANCERS  |        | 11   | West Point 4 Big Guys          | 147.3  |
| 1    | Aiden Diedrich, Keane Singleton, Tyler Thatcher, Luke Wojcik          | 24.73  | 12   | Fo Fo Fo                       | 151.53 |
| ,    | WEST POINT TEAM BRICK   |        | 13   | Air Force Wing Loading         | 157.16 |
| 2    | Jason Darnell, Stephen Keyes, Cody Morris, Kyle                       | 40.67  | 14   | West Point Everybody Calm Down | 173.92 |
|      | Sarrazolla  |        | 15   | Spice Girls                    | 187.05 |
| 3    | NAVY BOOMERS Brian Flaherty, Ryan Grafman, Vince Tenebro, Jason Weiss | 68.63  | 16   | Air Force Diesel               | 196.6  |
| 4    | West Point The Ones Who Matter  | 70.19  | 17   | Team Brooke                    | 202.18 |
| 5    | West Point Sloppy Joes  | 93.52  | 18   | Navy Fox                       | 250.14 |
| 6    | Navy Tugboats   | 102.07 | 19   | They're Coming They're Coming  | 288.64 |
| 7    | West Point Nuclear Bombs  | 103.15 | 20   | Broncos                        | 296.91 |
| 8    | Air Force Doggs   | 110.05 | 21   | Updog                          | 301.07 |
| 9    | Air Force Long Shot   | 113.31 | 22   | Air Force Feathered Frogs      | 344.31 |
| 10   | Air Force Turf Burn   | 130.07 | 23   | ISU Couchfreaks                | 351.69 |

# **COMPETITION STAFF**







